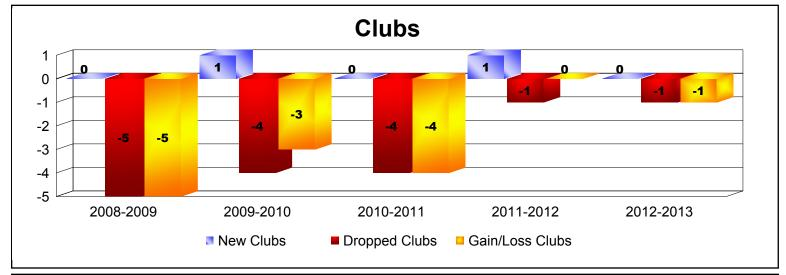
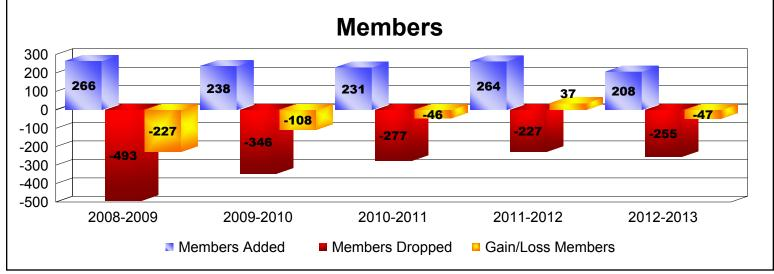
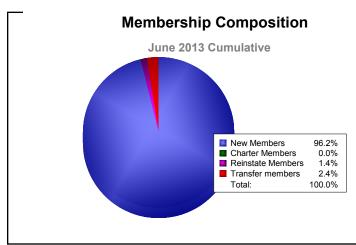
District 337 B

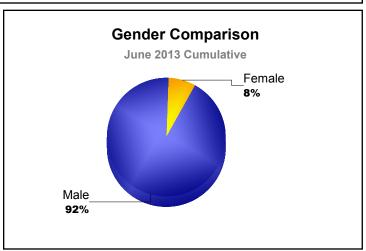
As of June 2013 Cumulative

Year	New Clubs	Dropped Clubs	Gain/ Loss Clubs	New Members	Charter Members	Reinstate Members	Transfer Members	Total Member Added	Total Members Dropped	Gain/ Loss Members
2008-2009	0	-5	-5	259	0	1	6	266	-493	-227
2009-2010	1	-4	-3	211	23	2	2	238	-346	-108
2010-2011	0	-4	-4	222	0	8	1	231	-277	-46
2011-2012	1	-1	0	242	20	2	0	264	-227	37
2012-2013	0	-1	-1	200	0	3	5	208	-255	-47
Average	0	-3	-3	227	9	3	3	241	-320	-78









MBR0065 Page 1 of 1 9/12/2013 11:20:11AM